
# Irish Coding Standards (ICS) Version 8.0



For use from 01.01.2016

&

## 8<sup>th</sup> Edition ICD-10-AM/ACHI/ACS



For use with the HIPE Portal

Healthcare Pricing Office (HPO)

© Copyright Healthcare Pricing Office, 2016 Produced by the Healthcare Pricing Office, Health Service Executive, Dublin, Ireland.

This work is copyright. It may be reproduced in part for study and training purposes within the HIPE system in Ireland subject to the inclusion of an acknowledgement of the source and no commercial usage or resale. Reproduction for other purposes than those stated above requires the written permission of the Healthcare Pricing Office.

Extracts of the classification have been reproduced from the NCCH ICD-10-AM 8<sup>th</sup> Edition ICD-10-AM/ ACHI & ACS

- © Copyright Commonwealth of Australia 2004, Fourth Edition.
- © Copyright Commonwealth of Australia 2006, Fifth Edition.
- © Copyright Commonwealth of Australia 2008, Sixth Edition.
- © Copyright Commonwealth of Australia 2012, Eighth Edition.

The International Statistical Classification of Diseases and Related Health Problems, Tenth Revision, Australian Modification (ICD-10-AM). Volumes 1–5.

Volumes 1 and 2 are based upon the *International Statistical Classification of Diseases and Related Health Problems*, *Tenth Revision* (ICD-10) © Copyright World Health Organization 1992 including WHO 2002 updates. All rights reserved. Modified by permission for Australian Government purposes, where indicated by •

Published by the **National Centre for Classification in Health (Sydney),** Faculty of Health Sciences, The University of Sydney, NSW 1825 Australia.

## **Contents**

Prefac	ce to ICS	V8.0	.1
Introd	duction		.3
HIPE	Guideli	ines for Administrative data	
١.	Tempoi	rary Leave Days	5
П.	Ward I	dentification	5
Ш.	Acute N	Medical Assessment Units	6
IV.	Patient	s Discharged and Admitted on the Same Day	6
V.	Day Wa	ard Registration	6
VI.	Infant A	Admission Weight	7
VII.	Parity		7
VIII.	Activity	Not Collected by HIPE	7
IX.	Clinical	Coding Schemes Used in HIPE in Ireland	8
Gene	eral Star	ndards For Diseases (00)	
ICS 0	010	General Abstraction Guidelines  Number of diagnoses  Abnormal findings/Test results	9 9 9
ICS 0	027	Multiple Coding - Consultant Numbers	10
ICS 0	048	Hospital Acquired Diagnosis (HADx) Indicator	10
Gene	eral Star	ndards For Procedures (00)	
ICS 0	029	Coding of Contracted Procedures	13
ICS 0	030	Organ Procurement and Transplantation	. 13
ICS 0	02x	Date for Each Procedure Coded	.13
ICS 0	044	Chemotherapy	14
ICS 0	04x	Sequencing of Radiotherapy and Chemotherapy when administered on the same day case admission	<b>.</b> 15
Spec	ialty Sta	andards:	
Chap	oter 1	Certain Infectious And Parasitic Diseases (01)	
ICS 0	112	Infection With Drug Resistant Micro-organisms	16
ICS 0	10x	Verotoxigenic E- Coli	18
ICS 0	1X0	Zika Virus WHO Alert	19

CHAPTER 2	NEOPLASMS (02)	
ICS 02X0	Classification of Attendances at Oncology Day Wards	20
ICS 0224	Palliative Care	21
ICS 0229	Radiotherapy	22
ICS 0233	Morphology	22
Chapter 3	Diseases of the Blood and Blood Forming Organs and Cer Disorders Involving the Immune Mechanism (03)	tain
ICS 030X	Blood tests	23
Chapter 4	Endocrine, Nutritional and Metabolic Diseases	
ICS 040X	Haemochromatosis and Venesection	24
Chapter 10	Diseases of the Respiratory System (10)	
ICS 10X0	A(H1N1) influenza (Swine Flu)	25
ICS 1006	Ventilatory support	26
Chapter 14	Diseases of the Genitourinary System (14)	
ICS 1404	Admission for Kidney Dialysis	28
ICS 140x	Standardisation of collection of colposcopy activity	29
Chapter 15	Pregnancy, Childbirth and the Puerperium (15)	
ICS 1510	Pregnancy with Abortive outcome	.30
ICS 15X1	Sterilisation with Delivery	.30
ICS 15X2	Anti-D Immunoglobulin Prophylaxis And Rhesus Incompatibility / Isoimmunisation	.31
ICS 15X3	Definition of terms "Early" and "Late" used in chapter 15 of the classification	. 32
Chapter 16	Certain Conditions Originating in the Perinatal Period (16	)
ICS 1605	Conditions Originating in the Perinatal Period	.33
ICS 1607	Newborn/Neonate	. 33
Chapter 19	Injuries, Poisoning & Certain Other Consequences of External Causes (19)	erna
ICS 1901	Poisoning	35
ICS 1902	Adverse Effects of Drugs	35

Note that the following	Irish Coding	Standards	that	are no	longer	applicable in	8 <sup>th</sup>	<b>Edition</b>
ICD-10-AM/ACHI/ACS								

ICS 1204 F	Viral HepatitisPlastic SurgeryPrincipal Diagnosis Selection for Obstetric Cases	
Note the followin	g Irish Coding Standards that are no longer applicable	e in <b>6<sup>th</sup> Editio</b> i
	Procedures Normally Not Coded	15
ICS 10X1	Avian Influenza	25
	Termination of Pregnancy	
	Newborns Admitted For Observation with No Condition Fou	
ICS 22X0	Severe Acute Respiratory Syndrome	36
Appendix A: Su	mmary of Changes for ICS V2.0 to V8.0	37

## Irish Coding Standards (ICS)

## Preface to Version 8.0

Irish Coding Standards (ICS) version 8.0 provides guidelines for the collection of HIPE data for all discharges from January 1<sup>st</sup> 2016 using the HIPE Portal software and is to be used in conjunction with 8<sup>th</sup> Edition ICD-10-AM/ACHI/ACS and the relevant HIPE Instruction Manual.

From 1<sup>st</sup> January 2014 the National Casemix Programme and the Health Research & Information Division at the ESRI became part of the Healthcare Pricing Office (HPO). For further information see <a href="https://www.hpo.ie">www.hpo.ie</a>.

ICS version 8.0 contains one new standard – ICS 01X0 *Zika Virus* and some minor amendments have been made to a small number of standards. A full listing of all changes made in ICS V8.0 is provided in Appendix A of this document.

Since 1<sup>st</sup> January 2015 all discharges coded in HIPE are coded using ICD-10-AM/ACHI/ACS 8<sup>th</sup> Edition<sup>1</sup>.

Please see Appendix A for a listing of the changes in each version of the ICS from Version 2.0 to date. Within the standards where there is a change related to  $8^{th}$  Edition ICD-10-AM/ACHI/ACS the symbol is used. Where there was a change related to  $6^{th}$  edition ICD-10-AM/ACHI ACS the symbol has been used.

## ICD-10-AM/ACHI/ACS 8<sup>th</sup> Edition is the classification in use in Ireland for all discharges from 1<sup>st</sup> January 2015.

- ICD-10-AM is used for coding diagnoses and conditions and it is the International Classification of Disease, 10<sup>th</sup> Revision produced by the WHO with the Australian Modification. It consists of a tabular list of diseases and accompanying index available in paper or ebook format.
- ACHI is used for coding procedures and interventions and is the Australian Classification of Health Interventions developed by the National Centre for Classification in Health (NCCH). It consists of a tabular list of interventions and accompanying alphabetic index available in paper or ebook format.
- ACS are the Australian Coding Standards developed by the NCCH for use with ICD-10-AM and ACHI. These are available in paper or ebook format. The Irish Coding Standards compliment these standards.

For information on variables collected by HIPE please also see the HIPE Instruction Manual 2016 and the HIPE Data Dictionary.

<sup>&</sup>lt;sup>1</sup> For a full listing of all classifications used in HIPE to date please see page 8 of this document Irish Coding Standards, Healthcare Pricing Office, January 2016

## Irish Coding Standards (ICS)

## INTRODUCTION

The Irish Coding Standards for the International Statistical Classification of Diseases and Related Health Problems, Tenth Revision, Australian Modification (ICD-10-AM), Australian Classification of Health Interventions (ACHI) and Australian Coding Standards (ACS) apply to all activity coded in HIPE in Ireland. Revisions are made on an ongoing basis. Irish Coding Standards (ICS) are effective from the date first published unless otherwise stated.

This document provides guidance and instruction on all aspects of HIPE data collection. The intention is to provide clarity and standardization as necessary. This document will be used in conjunction with the source document (chart), the ICD-10-AM/ACHI/ACS 8<sup>th</sup> Edition, Coding Notes and all instruction materials distributed by the Healthcare Pricing Office. It is the responsibility of coding staff to keep up to date with ICS and coding advice published in Coding Notes.

## **CLINICAL CODING**

The clinical coding standards have been written with the basic objective of satisfying sound coding convention according to ICD-10-AM/ACHI/ACS 8<sup>th</sup> Edition and to augment, clarify or replace the Australian Coding Standards as appropriate. Many of the issues addressed are as a direct result of input and feedback from the Irish clinical coding community.

The patient's healthcare record/chart will be the primary source for the coding of inpatient and day case morbidity data. Accurate coding is possible only after access to consistent and complete clinical information. If a clinical record is inadequate for complete, accurate coding, the clinical coder should seek more information from the clinician. When a diagnosis is recorded for which there is no supporting documentation in the body of the clinical record, it may be necessary to consult with the clinician before assigning a code.

The responsibility for recording accurate diagnoses and procedures, in particular principal diagnosis, lies with the clinician, not the clinical coder.

A joint effort between the clinician and clinical coder is essential to achieve complete and accurate documentation, code assignment, and reporting of diagnoses and procedures.

Source: Australian Coding Standards. NCCH ICD-10-AM, July 2004 & July 2008, Vol 5, P.1.

The HPO reserves the right to maintain and ensure compliance with national and international coding guidelines for HIPE data. The HPO must be informed of all local coding decisions. If any such local decisions affect the integrity of hospital or national data the HPO will have to give a ruling on the practice continuing.

For further information on any aspect of HIPE see <a href="www.hpo.ie">www.hpo.ie</a> or e-mail <a href="mailto:info@hpo.ie">info@hpo.ie</a> .

## **HIPE Guidelines for Administrative Data**

HIPE collects information on in-patient and day patient activity from participating hospitals. A HIPE discharge record is created when a patient is discharged from (or dies in) hospital, this record contains administrative, demographic and clinical information for this episode of care. An episode of care begins at admission to hospital and ends at discharge from (or death in) that hospital.

The HIPE Instruction Manual contains full instructions and details of demographic and administrative data elements collected in HIPE. Further information on any of the fields discussed below will be found in the Instruction Manual. HIPE Instruction Manuals are available from the Healthcare Pricing Office website, see <a href="https://www.hpo.ie">www.hpo.ie</a>.

## I. TEMPORARY LEAVE DAYS

For discharges occurring on or after 1<sup>st</sup> January 2007 HIPE collects the number of days a patient is allowed to go home temporarily during an inpatient stay. Typically the pattern for these discharges would be weekly (i.e. weekend leave).

Coders determine the number of days where the patient was absent from the hospital. There will be a single HIPE record to include the total length of stay in days from the patient's original admission to the final discharge, with the number of temporary leave days entered as appropriate. Where a PAS/HIS downloads a series of cases and it is clear the patient was only temporarily discharged, these cases will be merged into one episode with the number of temporary leave days counted and collected in the HIPE Portal.

## II. WARD IDENTIFICATION

For all discharges occurring on or after  $1^{\underline{st}}$  January 2007 the collection of ward identification codes is mandatory. The admitting and discharge ward codes is collected for all cases.

For patients discharged on or after 01/01/2011, the HIPE record will also collect information on internal ward transfers of the patient during the episode of stay. This information is typically stored in a "ward transfer file" or "ward transfer database" as part of the PAS/HIS system. This information will be downloaded to the HIPE portal and can be viewed by the coder but cannot be amended. The information will be exported as part of the normal export process. The collection of this information will not affect the coding process and coders will not be asked to enter this information when is it not available.

## III. ACUTE MEDICAL ASSESSMENT UNITS<sup>2</sup> (AMAUs)

Prior to coding Acute Medical Assessment Unit (AMAU) activity, hospitals must register AMAUs with the Healthcare Pricing Office.

## **Emergency AMAU activity:**

HIPE collects registered AMAU activity using the "Mode of Emergency Admission" field. The options for collecting AMAU activity are:

- Mode of emergency admission "2": AMAU Admitted as Inpatient
  This code is assigned if the patient is admitted to the hospital through the
  AMAU.
- Mode of emergency admission "5": AMAU Only
  This code is assigned if the patient is admitted to the AMAU and discharged from there.

While it is expected that the majority of cases in an AMAU will be admitted as emergency, it has been noted that it is possible that both Elective and Emergency cases may attend an AMAU.

## **Elective AMAU activity:**

Elective day cases who attend the AMAU will not be identified in this manner as the mode of emergency admission is not collected. Elective admissions to registered AMAUs will record an elective admission type. The admitting ward will record the AMAU ward code and the discharge ward will be coded as appropriate. Please note that elective AMAU activity is not expected to be reported as HIPE activity and may be queried.<sup>3</sup>

Note: Once an Acute Medical Assessment Unit has been registered with the HPO, the IT Department at the HPO will activate AMAU options.

## IV. PATIENTS DISCHARGED AND RE-ADMITTED ON THE SAME DAY

Patients re-admitted to the same hospital having been discharged the same day must record an admission type of emergency or elective re-admission if the episode is related to the previous spell of treatment. If a day case patient is admitted to the hospital from the dayward or 'kept in' then *the two cases are merged*, as the patient was not discharged from the hospital following the day case.

## V. DAY WARD REGISTRATION

All day ward areas must be registered with the Healthcare Pricing Office, in order to record the day ward indicator.

Day Ward Indicator

If the patient is identified as a day case it is necessary to denote whether the patient was admitted to a dedicated named day ward. The options presented will be:

**0** - No **1** - Yes **2** - Unknown

Hospitals must register their dedicated day wards with the Healthcare Pricing Office prior to using this option.

<sup>&</sup>lt;sup>2</sup> The term "AMAU" also includes Acute Medical Units (AMUs) and Medical Assessment Units (MAUs)

<sup>&</sup>lt;sup>3</sup> Please contact the Acute Medicine Programme, HSE for information on elective AMAU attendances

<sup>6</sup> Irish Coding Standards, Healthcare Pricing Office, January 2016

## VI. INFANT ADMISSION WEIGHT

For patients aged less than 1 year of age, admission weight is collected in whole grams in the following circumstances:

- All neonates (0-27 days old)
- All infants up to 1 year of age <u>with</u> admission weight *less than 2,500 grams*.

The value collected will be the weight in <u>whole grams</u> on admission. If the patient is admitted on the day of birth, the admission weight will be the birth weight.

## VII. PARITY

From 1<sup>st</sup> January 2011 HIPE collects parity for all patients with admission type '6' *maternity*. This field will be optional for all other female patients. For the purposes of HIPE, parity is the number of previous live births and the number of previous stillbirths (over 500g).

Parity= Number of previous live births plus

Number of previous stillbirths (over 500g)

- a) Parity will be collected as two separate integer (whole) numbers separately
- b) The Parity number does not include the current pregnancy/obstetric care/delivery or puerperium.
- c) Please use '0' to record where there are no previous live births and/or stillbirths.
- d) If the number of previous live births or the number of previous stillbirths is not documented this will be recorded as NA (not available).
- e) Each previous birth is counted;For example
  - Patient previously had twins; both live births, no stillbirths
     Parity= Live births 2 + Stillbirths 0 = 2
  - Patient previously had triplets; two live births and one stillbirth
     Parity= Live births 2 + Stillbirths 1 = 3

### VIII. HOSPITAL ACTIVITY NOT COLLECTED BY HIPE

Activity not currently collected by HIPE includes out-patient activity, virtual wards, A&E/ED cases and/or "well babies".





## IX. CLINICAL CODING SCHEMES USED IN HIPE IN IRELAND:

- ➤ From 1<sup>st</sup> January 2015 ICD-10-AM/ACHI/ACS 8<sup>th</sup> edition (July 13) for both Diagnoses and Procedures.
- ➤ 2009 2014 ICD-10-AM/ACHI/ACS, 6<sup>th</sup> edition (July 08) for both Diagnoses and Procedures
- ➤ 2005 2008 ICD-10-AM 4<sup>th</sup> Edition (July 04) for both Diagnoses and Procedures
- > 1999 2004 ICD-9-CM (Oct 98 version) for both Diagnoses and Procedures
- ➤ 1995 1998 ICD-9-CM (Oct 94 version) for both Diagnoses and Procedures
- > 1990 1994 ICD-9-CM (Oct 88 version) for both Diagnoses and Procedures
- ➤ 1981 1989 ICD-9 for Diagnoses and OPCS<sup>4</sup> Procedures classification
- > 1969 1980 ICD-8 for Diagnoses and OPCS Procedures classification

<sup>&</sup>lt;sup>4</sup> Office of Population Censuses and Surveys (OPCS) 1975, *Classification of Surgical Operations*, Second Edition, London

Irish Coding Standards, Healthcare Pricing Office, January 2016

## General Standards For Diseases (00--)

### ICS 0010 GENERAL ABSTRACTION GUIDELINES



## **Number of Diagnoses**

From 1<sup>st</sup> January 2011 up to 30 diagnoses can be collected by HIPE.

## Abnormal findings/Test results

As per **ACS 0010** General Abstraction Guidelines 'Do not code laboratory, x-ray, pathological and other diagnostic results which require the interpretation of the treating clinician to decide their clinical significance and/or relationship to a specific condition.'

### Example 1:

Patient admitted for banding of haemorrhoids, procedure performed under sedation. During the admission the patient's urine microbiology result showed e-coli organism, also noted in the medical record was the administration of IV antibiotic. There was no written documentation of a urinary tract infection by the treating clinician.

Codes: K64.9 Haemorrhoids, unspecified

32135-00 [941] Rubber band ligation of haemorrhoids

92515-99 [1910] Sedation, ASA 99

Do not assign a code based on a test result. A test result should only support a documented condition.

## Example 2:

Patient was diagnosed with chronic kidney disease. The eGFR pathology result showed 72mL/min.

Codes: N18.2 Chronic kidney disease, stage 2

The eGFR test result adds support to a documented condition, chronic kidney disease, therefore it is appropriate to assign a code for the stage of kidney disease. (See ACS 1438 *Chronic Kidney Disease*)

## Example 3:

A patient has Hb 8.8 documented in the clinical notes and is given a blood transfusion. A code for anaemia would **not** be assigned in this case unless the condition is clearly documented by the treating clinician.

Ensure that any diagnosis is clearly described in the medical record before assignment of a code.

Published: Coding Notes July 2006

Effective From: Guideline has been in place with all classifications used in Ireland

Reason For Standard: ICS 0010 is a continuation of existing practice

ICS Updated: January 2009 ICS V2

Reason for Update: Addition of further examples to the existing standard Further Updated Jan 2011 to include increase in number of diagnoses

## ICS 0027 MULTIPLE CODING

## Consultant Numbers (see also HIPE Instruction Manual page 12)

If a patient is admitted to hospital and seen by more than one consultant for the same condition while in hospital, the additional consultant(s) can be recorded against the diagnosis code. The diagnosis code need not be repeated in this instance.

Additionally, if more than one consultant takes part in a procedure either as a surgeon or an anaesthetist, the additional consultant(s) can be recorded against the procedure.

Reason for Standard: ICS 0027 is a continuation of existing practice.

ICS Updated: September 2008 ICS V1.5 for Recording of consultant encounters by HIPE

ICS Further Updated: January 2011

Reason Further Updated: HIPE Portal allows for collection of more than one consultant code per diagnosis or

procedure

## ICS 0048 CONDITION ONSET FLAG

The condition onset flag, detailed in ACS 0048, is not currently assigned in Ireland.



Effective From: January 2009

Reason For Standard: New variable in Australia, not introduced in Ireland

ICS Updated January 2011 with change in name of variable to Hospital Acquired Diagnosis

Indicator

Reason for Update: Hospital Acquired Diagnosis Indicator introduced from January 2011

## ICS 0048 Hospital Acquired Diagnosis (HADx) Indicator





This indicator will allow the diagnoses acquired during the patient's episode of care that were not present prior to admission, to be identified. In Ireland the variable will be called the <u>Hospital Acquired Diagnosis</u> (HADx) Indicator. This variable has been collected from January 2011. The purpose of this variable is to collect information that can be used as an indicator of quality of care. It does not aim to collect information on the profile of chronic disease progression.

The 'Hospital Acquired Diagnosis' indicator will be collected by HIPE for diagnoses that were not present on admission but are acquired by the patient during the current episode of care. The guidelines contained in ACS 0048 *Condition Onset Flag* may serve as a useful guide.

An indicator can be ticked for any secondary diagnosis acquired during this episode of care that was not previously present. The indicator can only be assigned to a true hospital acquired condition and not to an exacerbation of a pre-existing condition.

The principal diagnosis cannot be assigned this indicator as by definition it will have been present when the patient was admitted<sup>5</sup>. The only exception to this rule is for neonates during the birth episode where the principal diagnosis can be flagged as a Hospital Acquired Diagnosis (HADx).

<sup>&</sup>lt;sup>5</sup> "The diagnosis established after study to be chiefly responsible for occasioning an episode of admitted patient care, an episode of residential care or an attendance at the health care establishment, as represented by a code." (Health Data Standards Committee (2006), National Health Data Dictionary, Version 13, AIHW).

Coders may find it helpful to refer to the information in ACS 0048 which states

"The principal diagnosis code is always assigned COF 2 (in Ireland this translates as not a Hospital Acquired Diagnosis). The exception to this is neonates in their admitted birth episode in that hospital, where codes sequenced as the principal diagnosis may be assigned COF 1 (in Ireland this translates as a Hospital Acquired Diagnosis) if appropriate.

## If in doubt please do not assume a condition is Hospital Acquired. This must be clearly documented before the flag is used.

## Example 1:

Patient admitted with back pain. Investigations found that patient had prostatic carcinoma and bony mets to the pelvis.

Dx	Code	HADx	
Primary neoplasm of prostate	C61	-	
Secondary Neoplasm of bone	C79.5	-	

## Example 2:

Patient admitted with shortness of breath and difficulty breathing found to have acute exacerbation of COPD. Patient found to be MRSA+ on nasal swab on day 5 of admission – previous nasal swabs during the admission were negative

Dx	Code	HADx
COPD with acute Exacerbation	J44.1	-
Carrier of other specified bacterial disease	Z22.3	✓ Yes
Methicillin resistant agent	Z06.52	√ Yes

## Example 3:

Obstetrics patient admitted with prolonged pregnancy. The following day the patient was induced with oxytocin and delivered a healthy infant via forceps delivery with 2<sup>nd</sup> degree perineal laceration.

Dx	Code	HADx	
Single delivery by forceps & vacuum extractor	O81		
Prolonged pregnancy	O48	-	
2 <sup>nd</sup> Degree Perineal laceration	070.1	√ Yes	
Outcome of delivery: single live birth	Z37.0	-	

## Example 4:

Type II diabetic patient admitted with diabetic foot, during the admission the patient developed acute renal failure.

Dx	Code	HADx	
Diabetic Foot	E11.73	-	
Acute kidney failure	N17.9	√ Yes	
Diabetes with other specified kidney complication	ion E11.29	-	

## Example 5

Patient admitted with abdominal pain. Investigations suggested appendicitis. Patient underwent appendicectomy and during the procedure adhesions were noted and divided. Histology report documents acute appendicitis. Postoperative course was normal but patient developed rash on left arm with no cause found. The patient was reviewed by the dermatologist and given an appointment for dermatology Out-Patients Clinic.

Dx	Code	HADx	
Acute Appendicitis Other & unspecified	K35.8	-	
Peritoneal Adhesions	K66.0	-	
Rash	R21	√ Yes	

From 1<sup>st</sup> January 2011 HADx indicator will be collected. Effective From:

Reason For Standard: To identify those conditions that are acquired during the episode of care Standard Updated: Name and content of ICS 0048 updated to state that the Hospital Acquired

Diagnoses Indicator is collected from January 2011

Standard updated for 8<sup>th</sup> edition ICD-10-AM/ACHI/ACS as the HADx flag can be Standard Updates

assigned for neonates on the birth episode. Examples also updated to reflect code

changes in 8<sup>th</sup> edition.

## General Standards For Procedures (00--)

## ICS 0029 CODING OF CONTRACTED PROCEDURES

Contract procedures are not coded. Only code a procedure in the hospital where it is performed.

Reason for Standard: ICS 0029 is a continuation of existing practice.

## ICS 0030 ORGAN PROCUREMENT AND TRANSPLANTATION

Donation or harvesting of organs following brain death in hospital is not coded by HIPE. Organ transplantation in the recipient patient is collected by HIPE.

Reason for Standard: ICS 0030 is a continuation of existing practice.

ICS Updated: January 2011

Reason for Update: Clarification of guideline. Information on organ procurement is

maintained by registries.

## ICS 002x DATE FOR EACH PROCEDURE CODED



From 1<sup>st</sup> January 2011 HIPE will record the date each coded procedure was performed on. Only those procedures performed in the hospital during the admission are to be coded.

- The principal procedure will always be sequenced first regardless of the date it was performed on.
- The principal procedure must have a date recorded
- If the date of a secondary procedure is unknown the date field is to be left blank. Blank date fields are subject to audit and further data quality review
- Refer to ACS 0020 *Bilateral/Multiple Procedures* for information and guidance on coding procedures performed multiple times or bilaterally.
- In line with ACS 0020 *Bilateral/Multiple procedures*, for multiple procedures recorded once for each admission the date the procedure was **first** performed will be recorded.

## Example 1

Patient admitted with abdominal pain on 5<sup>th</sup> January 2016 and had abdominal CT scan and a colonoscopy (without anaesthesia) performed that day. Patient had laparoscopic appendicectomy performed under GA (ASA 19) on 6<sup>th</sup> January.

Procedures: Code Date
Principal Procedure: Laparoscopic appendicectomy 30572-00 [926] 6/1/2016
Addnl Procedures: General anaesthetic 92514-19 [1910] 6/1/2016
Fibreoptic colonoscopy to caecum 32090-00 [905] 5/1/2016

## Example 2

Patient admitted as an emergency on 10<sup>th</sup> January 2016 with multiple lacerations following a car crash, patient was transfused with 2 units of packed cells and later that day had abdominal lacerations (soft tissue level) sutured under sedation in theatre. Patient had multiple contusions on the scalp and underwent a CT brain on the 11<sup>th</sup> January. On the 12<sup>th</sup> January patient received 1 unit of packed cells. Patient was discharged on 13<sup>th</sup> January.

Procedures: Code Date Principal Procedure: Suture lacerations-soft tissue 30029-00 [1635] 10/1/2016 Addnl Procedures: Sedation 92515-99 [1910] 10/1/2016 Transfusion packed cells 13706-02 [1893] 10/1/2016

ICS effective from: January 2011

Reason For standard: Identification of dates for all procedures requested by

DoH&C and HSE.

Standard Updated: References to ACS 0020 revised and Examples updated for 8th edition

ICD-10-AM/ACHI/ACS

#### ICS 0044 **CHEMOTHERAPY**

Oral chemotherapy is coded when administered.

Effective From: January 2005 (as code available in ICD-10-AM/ACHI/ACS). Advice first published

on coding this procedure provided in ICD-10-AM 4<sup>th</sup> Edition pre-implementation

workshops

Reason for Standard: Collection of hospital activity

## ICS 004x Sequencing of Radiotherapy and Chemotherapy when administered on the same day case admission.

When radiotherapy and chemotherapy are administered on the same day case admission, sequence the diagnosis and procedure code for the chemotherapy first. This ensures that the sequence of codes is consistent for all such cases. This type of treatment may also be called concurrent chemoradiation.

Due to the low number, and specialist nature, of cases recording this combination of treatments the Batch Coder cannot be used for these discharges.

## Example 1

Patient admitted as a day case for IV chemotherapy (Cisplatin) and a radiotherapy treatment (single modality linear accelerator) on the same admission.

**Assign:** Pdx: Z51.1 Pharmacotherapy session for neoplasm

Addnl Dx: Z51.0 Radiotherapy session

Neoplasm codes

Any other conditions meeting ACS 0002

P. Proc: 96199-00 [1920] Intravenous administration of

pharmacological agent, antineoplastic agent

Addnl Proc: 15224-00 [1788] Radiation treatment, megavoltage,

1 field, single modality linear accelerator

ICS Effective from: January 2011

Reason for standard: Standardise sequencing of chemo-radiotherapy in day cases.

## ICS 0042 PROCEDURES NORMALLY NOT CODED

ICS Effective From: July 2006

Advice First Published: Coding Notes April 2005

ICS Updated: January 2007 to include guidelines for coding haemochromatosis and venesection.

January 2009 in accordance with revised ACS 0042 in 6<sup>th</sup> Edition ACS

Reason for Standard: Collection of blood is a standard treatment that is unnecessary to code.

Standard Deleted: Standard deleted January 2009 V2 ICS. See ICS 040X Haemochromatosis and venesection.

Also see ICS 030X Blood tests



## Chapter 1 Certain Infectious and Parasitic Diseases (01--)

### ICS 0104 VIRAL HEPATITIS



First Published: Coding Notes, March 2008

March 2008 Effective From:

Reason for Standard: Query to WHO-URC from Ireland on the use of code Z22.52 carrier of Hepatitis C.

> Patients are either in an acute or chronic phase of hepatitis C. Advised by the WHO-URC committee that code Z22.52 Carrier of Viral Hepatitis C is under

Standard Deleted: Standard deleted as advice incorporated into 8<sup>th</sup> edition ICD-10-AM/ACHI/ACS

and ACS 0104.

#### INFECTION WITH DRUG RESISTANT MICROORGANISMS ICS 0112





## **Drug Resistance:**

- When ONLY Methicillin resistant is documented: assign Z06.52 Resistance to methicillin
- When Methicillin resistant AND Multi-resistant are documented together: assign Z06.52 Resistance to methicillin (Z06.52 includes multiple antibiotics including methicillin)
- When ONLY Multi-resistant is documented: assign Z06.52 Resistance to methicillin when one of the agents is methicillin
- Z06.67 Resistance to multiple antibiotics and Z06.77 Resistance to multiple antimicrobial drugs are assigned when an agent is resistant to two or more antibiotics or antimicrobials drugs but the type of drug is not specified
- Where multiple resistant antibiotics or antimicrobials are specified code each type separately

## Coding of colonisation with a drug resistant bacterial agent

If a patient has a positive swab for a drug resistant bacterial agent but no infection is present as per ACS 0112 Infection with drug resistant microorganisms, then the following additional diagnoses codes may be assigned:

Carrier of other specified bacterial disease Z22.3

Z06.--Resistance to antimicrobial drugs

These codes will only be assigned if they meet the criteria in ACS 0002 Additional diagnoses.

## Example 1

A patient is admitted with inferior myocardial infarction. Routine nasal swab is positive for methicillin resistant staphylococcus aureus, which leads to increased barrier nursing care.

Codes: 121.1 Acute transmural infarction of inferior wall

Z22.3 Carrier of other specified bacterial diseases

Z06.52 Resistance to methicillin

First Published: Coding Notes July 2005
Published Also: Coding Notes December 2005

ICS V2.0 January 2009

ICS Updated: Updated for ICS V2.0 as methicillin resistance is excluded from Z06.8 Reason For Standard: This Standard provides coding advice on colonisation with a drug resistant

bacterial agent when no infection is present. Coding advice follows

guidelines used in previous classifications.

Standard Updated: Standard updated for 8<sup>th</sup> edition ICD-10-AM/ACHI/ACS to reflect advice in ACS

0112 on the coding of drug resistance and change of codes in Z06 category

#### ICS 010x VEROTOXIGENIC E-COLI (VTEC) & Haemolytic Uraemic Syndrome (HUS)

"Verotoxigenic E. coli (VTEC) infections produce a potentially serious, highly infectious diarrhoeal and systemic illness. In about 10% of cases VTEC causes Haemolytic Uraemic Syndrome (HUS), the most common cause of renal failure in children.

HUS is a clinical syndrome characterised by a haemolytic anaemia, acute renal failure and thrombocytopenia. First described in 1955, it is today most frequently associated with diarrhoeal infection with VTEC. HUS is the commonest cause of acute renal failure in children."6

Reported VTEC incidence rates in Ireland have been rising steadily over the last five years, such that in 2008 and 2009, Ireland reported the highest VTEC incidence rate of any member state in the European Union.7

### Classification:

While there is no index entry for Verotoxigenic E. coli infection in ICD-10-AM/ACHI/ACS, a review of other ICD-10 based classifications indicates that this condition is coded to A04.3 Enterohaemorrhagic Escherichia coli infection in Canada<sup>8</sup> and New Zealand<sup>9</sup>. In SNOMED, 240354007 Verotoxigenic E. Coli gastrointestinal tract disorder maps to ICD-10 code A04.3 Enterohaemorrhagic Escherichia coli infection<sup>10</sup>.

## **Coding Guidelines:**

- When a diagnosis of VTEC\* is documented please assign A04.3 Enterohaemorrhagic Escherichia Coli infection.
- If patients also have Haemolytic-Uraemic Syndrome (HUS) also assign code D59.3 Haemolytic-uraemic syndrome
- Also code any associated acute or chronic kidney failure.

Further information on this condition can be found on the Health Protection Surveillance Centre website www.hpsc.ie

<sup>\*</sup> A case of VTEC is someone in whom an infection with a verotoxin-producing E. coli has been detected. E.g. either by isolation of a verotoxin (VT)-producing E. coli from a stool specimen, or by detection of the genes (vt genes) for verotoxin production from a stool specimen using Polymerase Chain Reaction (PCR). VTEC may sometimes also be referred to as Enterohaemorrhagic E. coli (EHEC) or Shiga toxin producing E. coli (STEC) - the genes for the toxin produced by the latter being referred to as shiga toxin (stx) genes. Common strains include serogroup E. coli O157, E. coli O26, E. coli O111 and E. coli O145, although this list is by no means exhaustive.

<sup>&</sup>lt;sup>6</sup> http://www.hpsc.ie/hpsc/A-Z/Gastroenteric/GastroenteritisorIID/Guidance/Diseasespecificchapters/File,13525,en.pdf

<sup>7</sup> http://www.hpsc.ie/hpsc/A-Z/Gastroenteric/VTEC/Publications/AnnualReportsonEpidemiologyofVerotoxigenicEcoli/File,13128,en.pdf

<sup>8</sup> http://www.health.gov.on.ca/en/pro/programs/publichealth/oph\_standards/docs/vtec\_cd.pdf

http://foodsafety.govt.nz/elibrary/industry/foodborne-disease-nz-doc.pdf

<sup>10</sup> http://bioportal.bioontology.org/ontologies/46896?p=terms&conceptid=240354007

## Example:

A child is admitted through the ED with diarrhoea and haemorrhagic colitis. He also has a headache and anorexia and has gone into acute renal failure. Tests show that the child has

Verotoxigenic E. Coli with Haemolytic-Uraemic Syndrome.

Principal Diagnosis: A04.3 Enterohaemorrhagic Escherichia coli infection.

Additional Diagnoses: D59.3 Haemolytic-uraemic syndrome

N17.9 Acute Renal Failure

First Published: ICS V6.0 Effective From: January 2014

Reason for Standard: This guideline has been developed in conjunction with Specialists in Public

Health Medicine and the HPSC to provide a national standard for the coding of

VTEC.

## ICS 01X0 ZIKA VIRUS - WHO alert

## New code for Zika virus - WHO alert

The WHO have issued the following instruction regarding the coding of Zika virus.

"Upon recent request from the WHO Global Surveillance Team an ICD-10 code is being introduced that allows separate tracking of cases of Zika.

We will be using the following codes from 21 December 2015:

U06 for Zika virus disease,U06.9 for Zika virus disease, unspecified.

- Synonyms: Zika, Zika virus fever and Zika virus infection. 'Zika encephalitis' is also coded to the code.
- The ICD-10 index entry pointing Zika virus fever to A92.8 needs to be corrected accordingly.
- Settings using 4-character coding, report U06.9."

**In Ireland** we will be using U06.9 *Emergency use of U06.9* for Zika virus (and the related conditions listed above).

An edit has been created on the HIPE Portal data entry system at code A92.8 *Other specified mosquito-borne viral fevers* to instruct coders that code U06.9 *Emergency use of U06.9* is to be assigned for Zika virus and not A92.8.

First Published: ICS V8.0 Effective From: January 2016

Reason for Standard: As per WHO instructions received on 16<sup>th</sup> December 2015, Zika virus is to be

reported using code U06.9 Emergency use of U06.9 instead of the ICD-10-index

entry of A92.8 Other specified mosquito-borne viral fevers.

#### ICS 02X0 CLASSIFICATION OF ATTENDANCES AT ONCOLOGY DAY WARDS

Beginning January 2010, the following amendments to data entry for attendances at oncology day wards were introduced.

## Oncology/Chemotherapy Day Ward Flags:

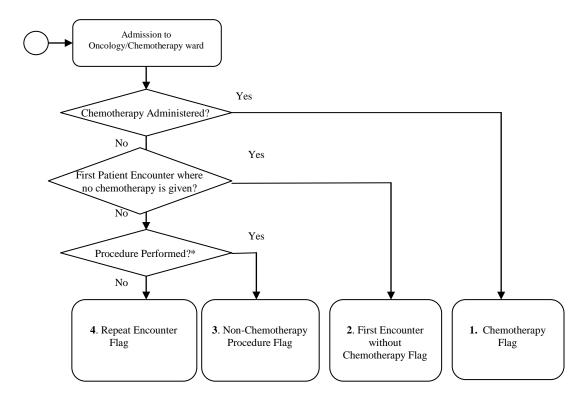
- 1. Day case admissions for chemotherapy are assigned a chemotherapy flag
- 2. The first patient encounter as a day case in an oncology/chemotherapy ward where no chemotherapy is administered is assigned a first encounter flag.
- 3. Cases where a procedure\* is performed, e.g. blood transfusions or biopsies, are assigned non-chemotherapy procedure flag
- 4. Where a patient has a repeat attendance(s) at an oncology/chemotherapy day ward and no procedure\* is performed a repeat encounter flag is assigned.

## Admission Type 2- elective readmission

Please ensure that, where appropriate, admission type 2- elective readmission (patient admitted electively to continue ongoing treatment or care -HIPE Instruction Manual) is recorded.

All valid day case and inpatient activity is to be collected by HIPE and all HIPE data are subject to audit, including chart based reviews.

## Decision Tree for Coding Guideline



\* In accordance with HIPE procedure coding guidelines

## **Example 1: Repeat Encounter Flag**

Patient has been attending the oncology day ward for 2 months with a diagnosis of malignant neoplasms of the colon. On this episode, the patient is admitted as a day case to the oncology day ward for review before the next chemotherapy dose is administered in two days time. Patient reviewed by clinician and oncology nurse and blood tests were performed, no other conditions are documented.

Assign: PDx: Colon cancer C18.9

No procedure code is assigned in this case

Flag: Repeat encounter flag

### **Example 2: Non- Chemotherapy Procedure Flag**

Patient has been attending the oncology day ward regularly for chemotherapy treatments for a malignant breast cancer. On this episode, the patient is admitted as a day case to the oncology day ward for a blood transfusion for documented anaemia.

Assign: PDx: C50.9 Malignant Neoplasm, breast unspecified site

Addnl Dx: D64.9 Anaemia, unspecified

Procedure: [1893]13706-01 Administration of whole blood

Flag: Non-chemotherapy procedure flag

ICS effective from: January 2010 Advice first published: October 2009 Updated: January 2013

• Decision tree updated at "First Patient Encounter" to state "First Patient

Encounter without chemotherapy" as per text of standard

Numbers added to options in decision tree to reflect text and data entry

options

Reason for Standard: To identify repeat non-chemotherapy admissions to oncology day wards for

previously diagnosed neoplasms.

Standard Updated: Example updated for 8<sup>th</sup> edition ICD-10-AM/ACHI/ACS

## **ICS 0224 Palliative Care**

ACS 0224 Palliative care provides guidance on the use of code Z51.5 Palliative care and states:

Z51.5 Palliative care should be assigned (as an additional diagnosis code) when the intent of care at admission is 'for palliation', or if at any time during the admission the intent of care becomes 'for palliation', and the care provided to the patient meets the definition above.

In order to provide clarity for Irish Coders the code Z51.5 *Palliative care* is to be coded when there is documentation that the patient has been seen by (or attended to) by the palliative care team as the phrase "for palliation" may not be used.

First Published: ICS V5.0 January 2013

ICS Effective From: January 2013

Reason for standard: This guideline is to provide clarification for coders on the coding of Z51.5 Palliative

Care.

## **ICS 0229 RADIOTHERAPY**

Coding of IMRT and IGRT

The following guidelines apply to the coding of intensity modulated radiotherapy (IMRT) and image guided radiotherapy (IGRT). This standard applies to cases where radiotherapy treatment is administered.

- Intensity Modulated Radiotherapy (IMRT): This procedure is coded using 2 codes
  - 1. The appropriate radiotherapy treatment code; e.g.

[1788]15269-00 Radiation treatment, megavoltage, ≥2 fields, dual modality linear accelerator

2. IMRT Dosimetry code;

[1799] 15524-01 Dosimetry by CT interfacing computer for intensity

modulated radiation therapy [IMRT]

- Image Guided Radiotherapy (IGRT): This procedure is coded using 2 codes
  - 1. The appropriate radiotherapy treatment code; e.g.

[1788]15269-00 Radiation treatment, megavoltage, ≥2 fields, dual modality linear accelerator

2. The following code for image guidance;

[1798] 15550-00 Radiation field setting for three dimensional conformal radiation therapy [3DCRT]

- Where a patient has both IMRT and IGRT 3 procedure codes are required;
  - 1. The appropriate radiotherapy treatment code; e.g.

[1788]15269-00 Radiation treatment, megavoltage, ≥2 fields, dual modality linear accelerator

2. The IMRT Dosimetry code;

[1799] 15524-01 Dosimetry by CT interfacing computer for intensity modulated radiation therapy [IMRT]

3. IGRT Image guidance code;

[1798] 15550-00 Radiation field setting for three dimensional conformal radiation therapy [3DCRT]

First Published: ICS V3.1 July 2011

ICS Effective From: July 2011

Reason for standard: This guideline has been developed in conjunction with the National Cancer Control

Programme (NCCP) to provide a national standard for the coding of radiotherapy

treatment delivered by IMRT and IGRT.

## ICS 0233 MORPHOLOGY

Morphology codes are not assigned in Ireland.

Reason For Standard: ICS 0233 is a continuation of existing practice.

## Chapter 3

Diseases of the Blood and Blood Forming Organs and Certain Disorders Involving the Immune Mechanism (03--)

## ICS 030X BLOOD TESTS/COLLECTION OF BLOOD FOR DIAGNOSTIC PURPOSES



Procedure codes for collection of blood for diagnostic purposes or for routine blood tests are not to be coded.

ICS Effective From: Advice First Published: ICS Updated: This standard was created in January 2009 and incorporates advice from ICS 0042, July 2007  $\,$ 

Coding Notes April 2005 and ICS 0042 published July 2007

This standard was created in January 2009 in accordance with existing guidelines and contains

information previously contained in ICS 0042

Reason for Standard: Collection of blood is a standard treatment that is unnecessary to code.

## Chapter 4 Endocrine, Nutritional and Metabolic Diseases

(04--)

#### HAEMOCHROMATOSIS AND VENESECTION **ICS 040X**



HIPE Collection of Haemochromatosis and Venesection

- <u>Day case</u> admissions of patients with a diagnosis of haemochromatosis admitted for venesection may be coded if the activity occurs in an area where activity is normally collected by HIPE e.g. designated dayward.
- Venesection for haemochromatosis performed in out-patient or clinic type settings are not coded on HIPE.
- Where venesection is performed in a MAU (Medical assessment unit) the MAU must be registered with the Healthcare Pricing Office, in order to collect this activity. Elective AMAU activity is not expected to be reported to HIPE and may be queried.
- Inpatients with a principal or secondary diagnosis of haemochromatosis are coded according to existing coding guidelines for inpatients.

## ICD-10-AM codes for Haemochromatosis and venesection:

E83.1 Disorders of iron metabolism Diagnosis:

Haemochromatosis

Procedure: 13757-00 [725] Therapeutic venesection

ICS Effective From: July 2007 (advice previously published in ICS 0042 July 2007)

Advice First Published: As part of ICS 0042 published July 2007

ICS Updated: This standard was created in January 2009 in accordance with existing guidelines and

contains information previously published in ICS 0042

Reason for Standard: Provide information on the coding of haemochromatosis and venesection.

## Chapter 10 Diseases of the Respiratory System (10--)

#### ICS 10X1 AVIAN INFLUENZA

Effective From: Discharges on or after 1<sup>st</sup> January 2007

Standard Deleted: Standard deleted from 1<sup>st</sup> January 2009 as code J09 *influenza due to* 

identified avian influenza virus is contained in 6<sup>TH</sup> Edition ICD-10-AM



## ICS 10x0 A(H1N1) influenza (Swine Flu)

From the 1<sup>st</sup> July 2009 the following guidelines apply to the coding of A(H1N1) influenza.

World Health Organisations recommendations for coding A(H1N1) [Swine Flu]:

- 1. Influenza A(H1N1) [swine flu] is categorized to J09
- 2. In future editions of the classification the new title of J09 will be "Influenza due to certain identified influenza virus"
- 3. Future inclusions will mention the particular influenza virus strains that are included in this category.
- 4. Countries have to identify the cases with identified Influenza A(H1N1) coding the relevant cases to J09.

## Suspected Swine Flu

- Only **confirmed** cases of swine flu are coded to J09 *Influenza due to identified* avian influenza virus, with an additional code of Z29.0 *Isolation*, if appropriate.
- For cases described as 'suspected' or 'probable' and the patient is treated for swine flu, but **not confirmed** by laboratory testing, assign: **J11.** *Influenza, virus not identified* & Z29.0 *Isolation,* if appropriate.
- This advice is specific to suspected cases of swine flu: please refer to ACS 0012 Suspected Conditions for other conditions

## Example 1

Patient admitted with flu-like symptoms including sore throat, coughing, fever, headache, and muscle pain. Documentation in chart states 'probable swine flu', the patient was treated for swine flu and was isolated. Laboratory tests did not confirm swine flu.

## Assign Codes:

J11. 1 Influenza with other respiratory manifestations, virus not identified

**Z29.0** Isolation

## Example 2

Patient admitted with flu-like symptoms including sore throat, coughing, fever, headache, and muscle pain. Documentation in chart states 'probable swine flu', the patient was treated for swine flu and was isolated. Laboratory tests were positive for swine flu.

## Assign Codes:

J09 Influenza due to identified avian influenza virus

**Z29.0** Isolation

ICS effective from: July 2009

Advice first published: Coding Notes July 2009

Reason for Standard: Advisory from WHO on the coding of A(H1N1) influenza Updated: January 2010 for suspected cases & to include examples

#### **ICS 1006 VENTILATORY SUPPORT**



## Continuous ventilatory support (CVS)

Any CVS conducted prior to admission to a ward is not to be included in the calculation of duration of ventilatory support.

See also Guidelines on Hospital Activity Not Collected by HIPE, Irish Coding Standards page

Effective from: Continuation of existing practise

First Published: ICS V1.3 January 2008

ICS Updated: ICS V2.0 January 2009 changes in coding of ventilatory support

Reason for standard: Continuation of existing practice for HIPE to collect data on admitted in-patients

and day cases only. This standard provides clarification of ACS 1006 for use in

Ireland.

## Chapter 12 Diseases of the Skin and Subcutaneous Tissue

(12--)

ICS 1204 PLASTIC SURGERY



Effective from: Continuation of existing practise not to assign history codes as PDx.

First Published: ICS V6.0 January 2014

Reason for standard: Clarification of ACS as history codes are not assigned as PDx.

Standard Deleted: Coding Advice in ICS 1204 incorporated into ACS 2114 in 8<sup>th</sup> edition

ICD-10-AM/ACHI/ACS

#### Chapter 14 Diseases of the Genitourinary System (14--)

#### **ICS 1404** ADMISSION FOR KIDNEY DIALYSIS



## Dialysis day discharges

Patients admitted for dialysis in dedicated dialysis units have been collected by the HIPE system since 1<sup>st</sup> January 2006. These episodes were previously excluded from HIPE. In order to provide national data regarding the volume of patients receiving dialysis the Department of Health have requested that this activity be collected by HIPE.

## Coding of dialysis day discharges:

ACS 1404 Admission for kidney dialysis must be applied when coding kidney dialysis episodes. This will ensure that all patients admitted for dialysis, where the intent is a same day admission, can be identified by the principal diagnosis code of Z49.1 Extracorporeal dialysis for extracorporeal dialysis or Z49.2 Other dialysis for peritoneal dialysis. The term "extracorporeal dialysis" used in ACS 1404 refers to haemodialysis as this type of dialysis takes place "outside" the body while peritoneal dialysis takes place within the body.

## Mandatory codes for dialysis day discharges are as follows:

Haemodialysis

Principal Diagnosis: Z49.1 Extracorporeal dialysis Principal Procedure: From block [1060] Haemodialysis

**Peritoneal Dialysis** 

Principal Diagnosis: Z49.2 Other dialysis (peritoneal) Principal Procedure: From block [1061] Peritoneal dialysis

Additional codes may be assigned to collect the underlying kidney disease. Any additional conditions or complications are collected at the hospital's discretion as HIPE is identifying the number of dialysis episodes and the type of dialysis given. Due to the volume of dialysis episodes per patient a batch coding program has been developed to facilitate the collection of these cases, please contact the HIPE Unit for further information on this software.

Effective From: January 2006

First Published: Coding Notes December 2005

Reason For Standard: HIPE coding of day episodes for dialysis commenced in January 2006, this ICS

provides coding advice for this type of admission.

ICS Updated: Updated in ICS V2.0 January 2009 to reflect change in terminology from renal to

kidney in 6<sup>th</sup> Edition ICD-10-AM

## ICS 140X Standardisation of collection of colposcopy activity

All procedures falling within the category specified below are to be reported to HIPE. In so doing, all areas where these procedures are performed are to be registered in advance with the Healthcare Pricing Office.

The specific procedures are:

## 1275 Destruction procedures on cervix

Code also when performed:

• colposcopy (35614-00 **[1279]**)

35608-00 Cautery of cervix

Diathermy of cervix

35646-00 Radical diathermy of cervix

Includes: biopsy

35647-00 Large loop excision of transformation zone [LLETZ]

LLETZ excisional cone biopsy

Loop electrosurgery excision procedure [LEEP]

35539-02 Laser destruction of lesion of cervix

35608-01 Other destruction of lesion of cervix

Cryotherapy of lesion of cervix

## 1279 Examination procedures on vagina

35614-00 Colposcopy<sup>11</sup>

Effective from: Advice first Published: Reason for Standard: Valid for relevant activity from January 1<sup>st</sup> 2010 ICS V2.3 (following NCAC meeting March 2010)

Standardised collection of National Cancer Control Programme (NCCP) activity

across hospitals

<sup>&</sup>lt;sup>1</sup> Extracted from NCCH eBook, July 2008, Gynaecological Procedures. Irish Coding Standards, Healthcare Pricing Office, January 2016

#### Chapter 15 Pregnancy, Childbirth and the Puerperium (15--)

## ICS 15X0 PRINCIPAL DIAGNOSIS SELECTION FOR OBSTETRIC CASES



Effective From: January 2005

Coding Matters Volume 13 Number 2, September 2006, page 6 First Published:

ICS Updated: ICS V2.0 January 2009 Changes in ICD-10-AM guidelines for PDx in Obstetrics

Reason For Standard: Clarification of existing guidelines

Standard Deleted: Standard deleted due to change in PDX assignment for obstetric cases in 8<sup>th</sup>

edition ICD-10-AM/ACHI/ACS -see ACS 0001 Principal Diagnosis

#### **ICS 1510** PREGNANCY WITH ABORTIVE OUTCOME

## Fetal viability

A live birth in Ireland is defined as at least 22 weeks completed gestation.

Reason For Standard: ICS 1510 is a continuation of existing practice.

Revised: ICS 1510 revised to include the term completed, March 2008 (ICS V1.4)

### ICS 1511 TERMINATION OF PREGNANCY

Reason For Standard: ICS 1511 is a continuation of existing practice.

Revised: ICS 1511 revised to include the term incomplete, March 2008 (ICS V1.4) Standard Deleted: Standard deleted ICS V6.0 January 2014 due to change in legislation

#### **ICS 15X1** STERILISATION WITH DELIVERY

When a sterilisation is carried out with a delivery, assign the following as an additional diagnosis:

## Z30.2 Sterilisation

First Published: Coding Notes July 2005

Reason For Standard: ICS 15X1 is a continuation of existing practice.



# ICS 15X2 ANTI-D IMMUNOGLOBULIN PROPHYLAXIS AND RHESUS INCOMPATIBILITY / ISOIMMUNISATION

## **Blood Types**

The two most important classifications to describe blood types in humans are 'ABO' and the 'Rhesus factor'. For example, if a patient has ABO group A and a negative Rhesus factor, then their blood type will be described as A- (A negative).

# Anti-D immunoglobulin prophylaxis

To prevent rhesus isoimmunisation, mothers with a rhesus negative (Rh-) blood type are routinely given an injection of anti-D immunoglobulin at 28 and 34 weeks of their pregnancy. If the mother gives birth to a rhesus positive (Rh+) baby, then a postnatal injection of anti-D immunoglobulin prophylaxis will also be administered.

## Classification

If a rhesus negative obstetric patient receives injection of Anti-D during her admission and no condition is documented, the following codes are assigned:

Z29.1 Prophylactic immunotherapy

92173-00 [1884] Passive immunisation with Rh(D) immunoglobulin

## Rhesus incompatibility/isoimmunisation

Rhesus (Rh) incompatibility is the condition of a mother with a rhesus negative blood type and a baby with a rhesus positive blood type.

Rhesus (Rh) isoimmunisation occurs when blood cells from a rhesus positive baby enter the bloodstream of a rhesus negative mother causing the mother's immune system to produce antibodies. This is also known as Rh sensitisation. If the mother has a future pregnancy with another rhesus positive baby, then these antibodies can cross the placenta and attack the blood cells of the unborn baby, thus resulting in a condition called haemolytic disease of the newborn. The administration of Anti-D immunoglobulin prophylaxis prevents the development of antibodies in the mother, therefore, **rhesus isoimmunisation is a rare condition.** 

# Classification

If a rhesus negative obstetric patient has a <u>documented diagnosis</u> of *rhesus isoimmunisation* or *rhesus incompatibility* the following code is assigned:

036.0 Maternal care for rhesus isoimmunisation

# **EXAMPLE**

**Diagnosis:** A mother with an A- blood type (rhesus negative) delivers a jaundiced live male infant (single spontaneous delivery). Cord blood tests reveal the baby's blood type to be A+ (rhesus positive). Rhesus incompatibility is diagnosed and Anti-D injection is administered to the mother.

**Codes:** 080 Single spontaneous delivery

O36.0 Maternal care for rhesus isoimmunisation Z37.0 Outcome of delivery, single live birth

92173-00 [1884] Passive immunisation with Rh(D) immunoglobulin

Effective From: January 2005

First Published: Obstetrics Workshops from 16/5/05
Reason for standard: Clarification of ICS and clinical terminology

ICS Updated: ICS V2 Jan 2009 Reason for Update: Example updated

Standard updated: Example updated for 8<sup>th</sup> Edition to reflect new delivery diagnosis codes.

#### ICS15X3 DEFINITION OF TERMS "EARLY" AND "LATE" USED IN CHAPTER 15 OF THE CLASSIFICATION

Fetal viability in Ireland is defined as 22 completed weeks gestation. In Ireland the definition of the terms early and late used in the ICD-10-AM/ACHI/ACS classification are;

Early or before 20 weeks = up to 21 weeks completed gestation in Ireland Late or after 20 weeks = 22 completed weeks gestation or more in Ireland

# This definition applies:

- where the term **early** or **late** is used in an ICD-10-AM code
- where the term 20 weeks is mentioned in an ICD-10-AM code, this term is to be interpreted as 22 weeks in Ireland.

## Example:

Code O21.2 Excessive vomiting after 20 weeks is to be applied for vomiting after 22 weeks in Ireland.

Effective From: January 2008

Differences between Ireland and Australia in the definition of fetal viability. Reason for Standard:

This standard maintains appropriate use of codes for Irish system.

First Published: ICS V1.3

# Chapter 16 Certain Conditions Originating in the Perinatal Period (16--)

#### ICS 1605 CONDITIONS ORIGINATING IN THE PERINATAL PERIOD

#### **Definition**

The perinatal period is defined in Ireland as:

The perinatal period commences at **22 completed weeks** (154 days) of gestation and ends at 28 completed days after birth.

Effective From: ICS 1605 is a continuation of existing practice.

First Published: ICS V1.5

Reason for Standard: Definition of perinatal period in Ireland.

## ICS 1607 NEWBORN/NEONATE

## Coding of unwell newborns/neonates during the birth episode

Codes from Z38 *Liveborn infants according to place of birth* will be applied only as additional diagnoses to newborns/neonates that are unwell during the birth episode.

On the baby's chart any morbid condition arising during the birth episode will have a code from Z38 *Liveborn infants according to place of birth*, added as an <u>additional diagnosis</u>.

# Example 1

Newborn, born in hospital, with hypoglycaemia, vaginal delivery.

Codes: P70.4 Other neonatal hypoglycaemia

Z38.0 Singleton, born in hospital

# Z38 Liveborn infants according to place of birth will not be assigned as principal diagnosis as well babies are not coded in Ireland.

Z38 cannot be used when treatment is being provided in second or subsequent admissions.

# Example 2

Newborn, readmitted at 7 days of age for ritual circumcision.

Codes: Z41.2 Routine and ritual circumcision

30653-00 [1196] *Male circumcision* 

Effective From: ICS 1607 is a continuation of existing practice.

First Published: Coding Notes, July 2006.

Reason for Standard: Well babies are not collected by HIPE.

# ICS 1611 NEWBORNS ADMITTED FOR OBERVATION WITH NO CONDITION **FOUND**

Effective From: Continuation of existing practice

Reason For standard: In keeping with existing national guidelines regarding coding of

neonates and with ICS 1607 newborn/neonate.

First Published: ICS V1.3

Deleted from  $1^{\text{st}}$  January 2009 as ACS 1611 was revised and references to code Standard deleted:

Z38 Liveborn infants according to place of birth were removed from ACS 1611.

# Chapter 19 Injuries, Poisoning & Certain Other Consequences of External Causes (19--)

# ICS 1901 POISONING

# Coding of assault by poisoning

There is no column in the Table of Drugs and Chemicals for external cause of poisoning by assault.

In order to code assault by poisoning assign the following codes;

1. An appropriate code from the poisoning column from the Table of Drugs and Chemicals

#### And

2. An appropriate assault code located in the Alphabetic Index of External Causes.

Additional codes for place of occurrence and activity are also assigned according to existing guidelines.

## Example 1

Patient collapsed in bar from suspected drink spiking. Toxicology results confirmed rohypnol.

Poisoning by rohypnol: T42.4 Poisoning by Benzodiazepines

Collapse: R55 Syncope and collapse

Assault: X85.09 Assault by drugs, medicaments and biological

substances, unspecified person

Place of occurrence: Y92.53 Café, hotel and restaurant

Activity: U73.9 Unspecified activity

Reason for standard: This standard provides clarification.

First Published: ICS V1.3, January 2008.

# ICS 1902 ADVERSE EFFECTS OF DRUGS

A code for place of occurrence (Y92.-) is not required with code range Y40-Y59 *Drugs*, medicaments, and biological substances causing adverse effects in therapeutic use.

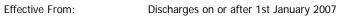
First Published: Coding Notes March 2006

Information also provided at ICD-10-AM 4<sup>th</sup> Edition Pre-Implementation

workshops

# Chapter 22 Codes for special purposes (22--)

# ICS 22X0 SEVERE ACUTE RESPIRATORY SYNDROME



Deleted from 1st January 2009 in ICS V2 as code U04.9 Severe acute respiratory syndrome **Standard Deleted:** 

[SARS], unspecified is included in 6th edition ICD-10-AM/ACHI/ACS

# Appendix A: Summary of Changes for ICS V2.0 to V8.0

The following is a summary of the changes to Irish Coding Standards (ICS) for versions 2.0 to 8.0. For the complete guidelines and detailed information on the changes to each standard please refer to the appropriate version of the standards.

# ICS V8.0 January 2016

#### General information:

- Preface introducing ICS V8.0 updated
- Introduction to Irish Coding Standards updated to include advice on local coding decisions.

#### ICS:

- HIPE Guidelines for Administrative Data
  - III ACUTE MEDICAL ASSESSMENT UNITS (AMAUs)- updated to reflect that elective AMAU activity is not expected to be reported to HIPE and may be queried.
- Reference to collection of HADx on pilot basis removed from ICS 0048 Hospital Acquired diagnoses indicator.
- Examples in ICS 002x Date for each procedure coded updated to 2016
- New standard ICS 01X0 *Zika virus* provides guidance on the WHO alert on the coding of Zika virus and the use of U06.9 *Emergency use of U06.9* for same.
- ICS 040X *Haemochromatosis And Venesection* updated to reflect that elective AMAU activity is not expected to be reported to HIPE and may be queried.

# ICS V7.0 January 2015

# **General information:**

- Preface introducing ICS V7.0 updated
- List of Coding schemes used in HIPE in Ireland updated

## ICS:

- ICS 0048 Hospital Acquired Diagnosis Indicator updated for 8<sup>th</sup> edition ICD-10-AM/ACHI/ACS as the HADx flag can be assigned for neonates on the birth episode. Examples in ICS 0048 also updated to reflect code changes in 8th edition.
- ICS 1204 Plastic Surgery deleted as advice incorporated into ACS 2114 in 8<sup>th</sup> Edition ICD-10-AM/ACHI/ACS
- ICS 0104 Viral Hepatitis deleted as advice incorporated into ACS 0104 in 8<sup>th</sup> Edition ICD-10-AM/ACHI/ACS
- ICS 0112 Infection With Drug Resistant Microorganisms Standard updated for 8th edition ICD-10-AM/ACHI/ACS to reflect advice in ACS 0112 on the coding of drug resistance and change of codes in Z06 category
- ICS 15X0 Principal Diagnosis Selection for Obstetric Cases Deleted Standard deleted due to change in PDX assignment for obstetric cases in 8th edition ICD-10-AM/ACHI/ACS - see ACS 0001 Principal Diagnosis
- ICS 15X2Anti-D Immunoglobulin Prophylaxis And Rhesus Incompatibility/ Isoimmunisation – example updated for 8<sup>th</sup> edition

- ICS 002x Date For Each Procedure Coded References to ACS 0020 revised and Examples updated for 8th edition ICD-10-AM/ACHI/ACS
- ICS 02x0 Classification of Attendances At Oncology Day wards examples updated for 8th edition ICD-10-AM/ACHI/ACS

# ICS V6.0 January 2014

- Preface introducing ICS V6.0 updated
- New standard ICS 010x Verotoxigenic E-Coli (VTEC) & Haemolytic Uraemic Syndrome (HUS) provides advice on the coding of VTEC.
- New Standard ICS 1204 Plastic Surgery updates the advice on sequencing of diagnosis codes for prophylactic mastectomy surgery in ACS 1204 as history codes cannot be sequenced as PDx.
- ICS 1511 termination of pregnancy deleted.

# **ICS V5.0 January 2013**

- Preface introducing ICS V5.0 updated
- New standard ICS 0224 Palliative Care to clarify when Z51.5 is to be coded
- The term Acute Medical Assessment Unit (AMAU) has been added to HIPE Guidelines for Administrative Data item III Acute Medical Assessment Unit
- Note b in HIPE Guidelines for Administrative Data item VII Parity has been updated to include the puerperium.
- The term 'Well Babies' has been added to list of activity not currently collected by HIPE at HIPE Guidelines for Administrative Data item VII Activity Not Collected by HIPE (page 7).
- ICS 02X0 Classification of Attendences at Oncology Daywards has been updated to reflect the numbering used in the data entry of such cases onto the HIPE Portal.

# ICS V4.0 January 2012

- Preface introducing ICS V4.0 updated
- ICS 0229 Radiotherapy issued in July 2011 which provides guidelines on the coding of IMRT and IGRT has now been incorporated into this document.
- Decision tree in ICS 02x0 Classification of Attendances At Oncology Day wards updated at "First Patient Encounter" to state "First Patient Encounter where no chemotherapy is given?" as per text of standard

# ICS V3.0 January 2011

In conjunction with the introduction of the HIPE Portal in use for all discharges from 1.1.2011

## **HIPE Guidelines for Administrative Data**

Introduction to this section has been added and also numbering added to each item in this section. Two items added to HIPE Guidelines for Administrative Data:

### II. Ward Identification:

Guideline updated as ward transfer file will be downloaded from hospitals' PAS/IMS system to HIPE for export. The collection of this information will not affect the coding process.

### VII. Parity:

From 1<sup>st</sup> January 2011 HIPE will collect parity for all patients with admission type '6' *maternity* this field will be optional for all other patients. For the purposes of HIPE parity is the number of previous live births and the number of previous stillbirths (over 500g).

## ICS:

ICS 0010 General Abstraction Guidelines

 Updated to state that from 1<sup>st</sup> January 2011 HIPE can collect up to 30 diagnoses.

ICS 0048 Hospital Acquired Diagnoses (HADx) Indicator

 This indicator will allow the diagnoses acquired during the patient's episode of care that were not present prior to admission, to be identified.

ICS 0030 Organ Procurement and Transplantation

Donation of organs following brain death in hospital is not coded.

ICS 002x Date for Each Procedure Coded

From 1st January 2011 HIPE will record the date each coded procedure was performed on.

ICS 0027 Multiple Coding

 Updated as HIPE Portal allows for more than one consultant or anaesthetist to be recorded for each diagnosis or procedure.

ICS 004x Sequencing of Radiotherapy and Chemotherapy when administered on the same day case admission.

 When radiotherapy and chemotherapy are administered on the same day case admission, sequence the diagnosis and procedure code for the chemotherapy first.

# ICS V2.3 April 2010

ICS 140x Standardisation of collection of colposcopy activity

# ICS V2.2 January 2010

ICS 20x0 Classification of attendances at oncology day wards New standard

Reason for Standard: To identify repeat non-chemotherapy admissions to

oncology day wards for previously diagnosed neoplasms.

ICS effective from: January 2010 Advice first published: October 2009

ICS 10x0 A(H1N1) influenza (Swine Flu) standard updated January 2010 for advice on suspected cases of A(H1N1) & to include examples

# ICS V2.1 July 2009

ICS 10x0 A(H1N1) influenza (Swine Flu) New standard

New standard introduced for coding of A(H1N1) influenza based on WHO advice. As this information is not contained in the classification at code J09 an ICS is required.

 Influenza A(H1N1) [swine flu] is categorized to J09 ICS effective from: July 2009 Advice first published: Coding Notes July 2009

Reason for Standard: Advisory from WHO on the coding of A(H1N1) influenza

# ICS V2.0 January 2009

#### General information:

- Preface introducing ICS V2.0 updated
- List of Coding schemes used in HIPE in Ireland

#### ICS:

#### ICS 0010 General Abstraction guidelines

Revised to include additional examples

#### ICS 0048 Condition onset flag

New standard created as this variable not collected in Ireland at this time

#### ICS 0042 Procedures not Normally Coded

- ICS 0042 deleted
- New standards created for blood tests & haemochromatosis

# NOTE:

6<sup>th</sup> Edition ACS includes a change in guidelines to allow for the for the collection of procedures listed in ACS 0042 where the procedure is the principal reason for admission in same day cases (see Note C, ACS 0042 Procedures Not Normally Coded).

#### Infection with Drug Resistant Microorganisms ICS 0112

 Revised to incorporate 6<sup>th</sup> Edition changes for the coding of methicillin resistance.

#### ICS 030X Blood tests/ collection of bloods for diagnostic purposes

- New standard required following deletion of ICS 0042
- No change to guidelines on the coding of blood tests
- Collection of blood is a standard treatment that is unnecessary to code

#### ICS 040X Haemochromatosis & Venesection

- New standard for coding advice previously contained in ICS 0042 on the coding of haemochromatosis and venesection
- No change to coding guidelines for haemochromatosis and venesection

#### ICS 10X1 Avian Influenza

- ICS 10X1 deleted
- Code J09 influenza due to identified avian influenza is contained within the 6<sup>th</sup>edition of ICD-10-AM/ACHI/ACS

#### ICS 1006 Ventilatory Support

- Standard revised
- Revision of standard to incorporate changes in ACS 1006

#### ICS1404 Admission for Kidney Dialysis

Standard revised

 Standard updated to reflect change in terminology in 6<sup>th</sup> edition ICD-10-AM/ACHI/ACS from renal to kidney

ICS 15X0 Principal Diagnosis Selection for Obstetric Cases

- Standard revised
- Coding advice to apply ACS 0001 Principal diagnoses unless ACS 1530 Premature delivery applies
- Coding advice for 6<sup>th</sup> edition is in line with previous ICS

ICS 15X2 Anti-D immunoglobulin prophylaxis and rhesus incompatibility/isoimmunisation

Revision of example provided in this standard

ICS1611 Newborns Admitted for Observation with no condition found

- Standard deleted
- ICS not required due to the removal of references to code Z38
   liveborn infants according to place of birth from ACS 1611 in 6<sup>th</sup>
   Edition ACS

ICS 22X0 Severe Acute Respiratory Syndrome

- Standard deleted
- Code U04.9 Severe acute respiratory syndrome (SARS) is contained within 6<sup>th</sup>edition of ICD-10-AM/ACHI/ACS

For further information on HIPE variables please see the HIPE Instruction Manual and also the Healthcare Pricing Office website at <a href="https://www.hpo.ie">www.hpo.ie</a>